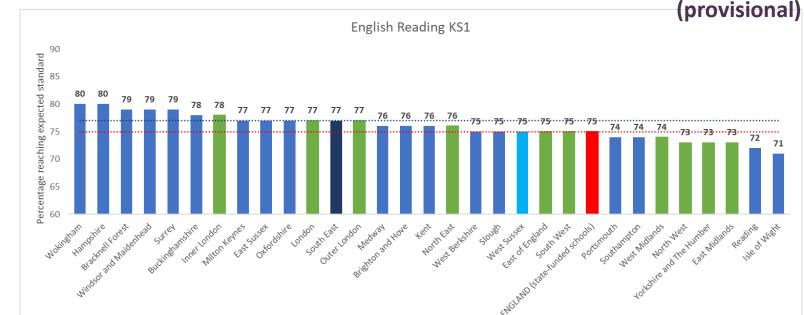
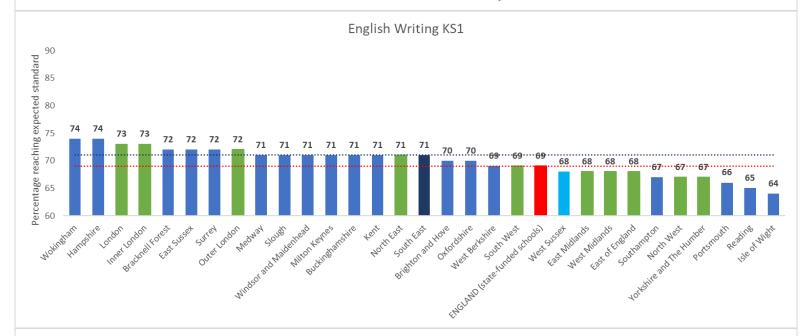
Performance and Select Committee 5 December 2019

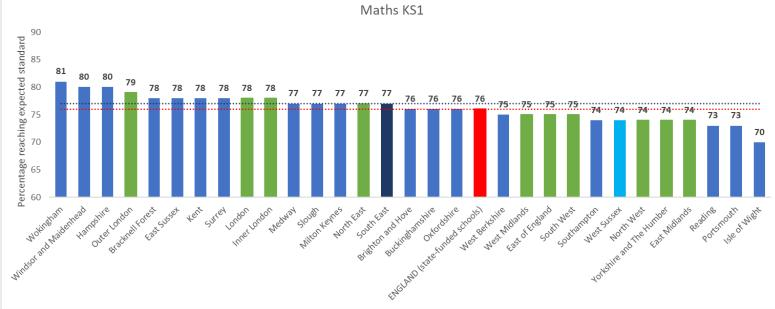
Item 8 – Total Performance Monitor Education focus

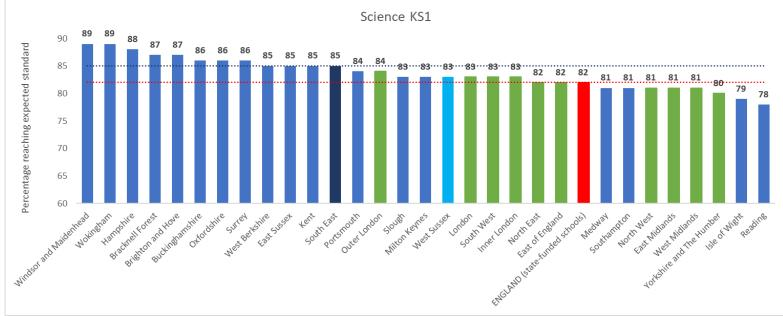
Access to education that meets the needs of our community

National curriculum assessments at key stage 1, 2019









## South East Councils West Sussex South East Region South East average English Regions England National average

### WSCC School Effectiveness Strategy 2018 - 2022

West Sussex County Council has a statutory duty to promote high standards of care and education across West Sussex.



In delivering the School Effectiveness Strategy, West Sussex County Council will improve attainment and progress for West Sussex primary phase pupils.



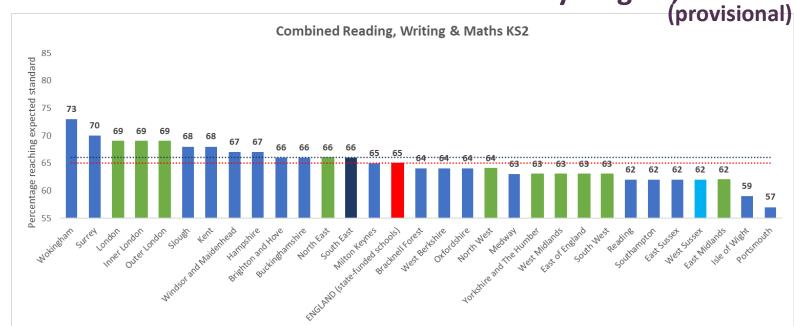
Data Source
National Statistics
Published 26 September 2019

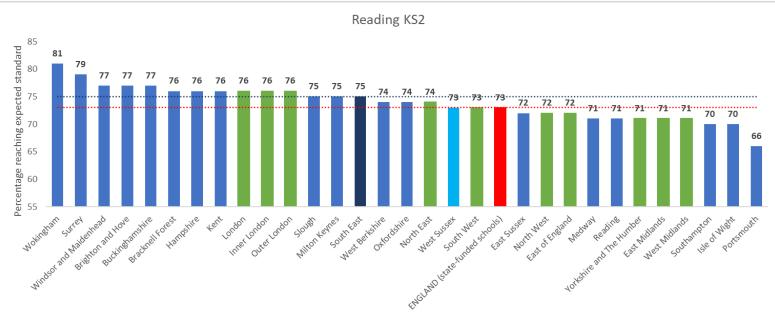
Performance and Select Committee 5 December 2019

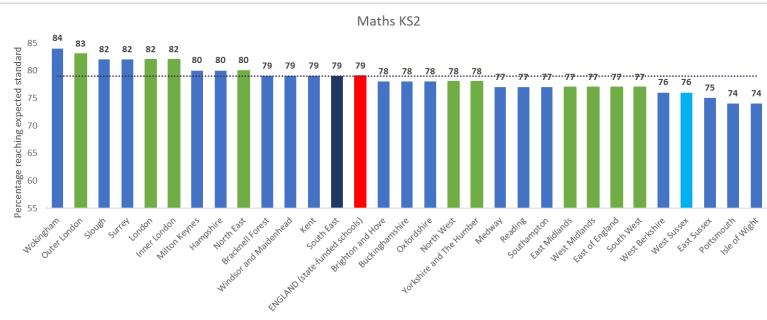
Item 8 – Total Performance Monitor Education focus

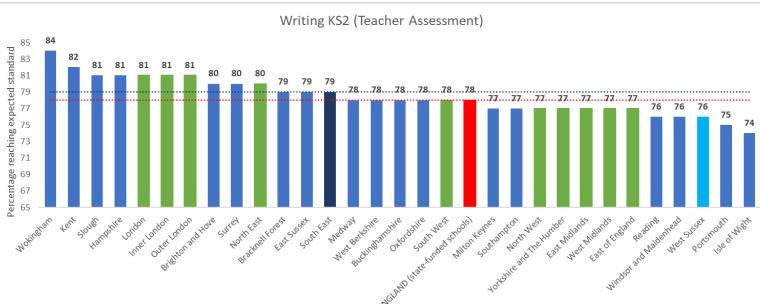
Access to education that meets the needs of our community

National curriculum assessments at key stage 2, 2019









# South East Councils West Sussex South East Region South East average English Regions England National average

### WSCC School Effectiveness Strategy 2018 - 2022

West Sussex County Council has a statutory duty to promote high standards of care and education across West Sussex.



In delivering the School Effectiveness Strategy, West Sussex County Council will improve attainment and progress for West Sussex primary phase pupils.

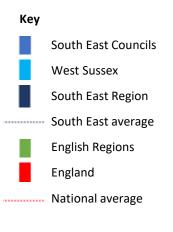


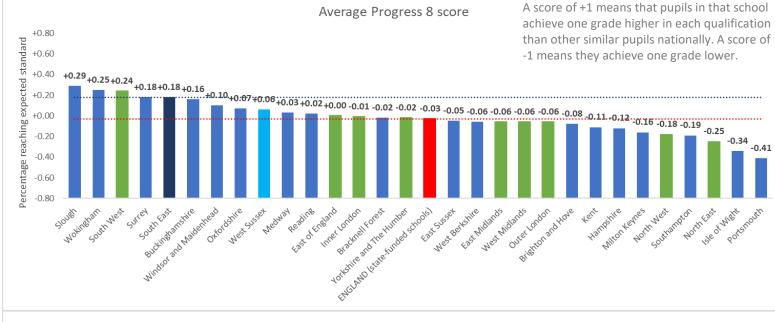
Data Source
National Statistics
Published 5 September 2019


Performance and Select Committee 5 December 2019 Item 8 – Total Performance Monitor Education focus

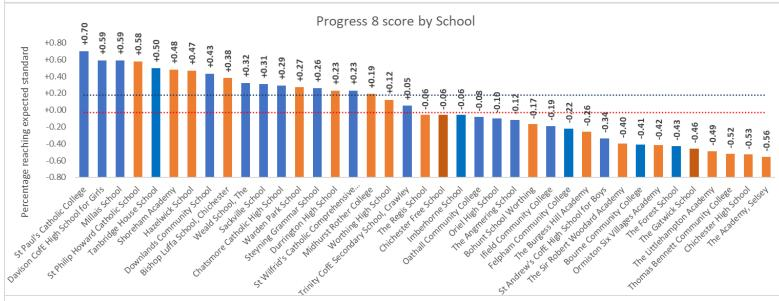
### Access to education that meets the needs of our community

## Key stage 4 performance, 2019 (provisional)









### WSCC School Effectiveness Strategy 2018 - 2022

West Sussex County Council has a statutory duty to promote high standards of care and education across West Sussex.



English Baccalaureate subjects taken at GCSE, and dividing by 10. A school's attainment 8 score is the average of all of its students' scores.

45

50.8 50.4 50.2 50.2 50.1

48.3 47.9 47.7 47.5 47.5 47.2 47.2 46.9 46.8 46.8 46.7 46.6 46.5 45.7 45.2 45.2 44.8 44.6 44.0

41.6 40.7

80.8 50.4 50.2 50.2 50.1

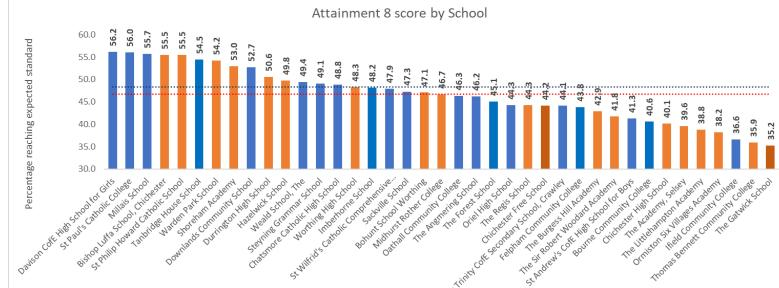
41.6 40.7

Average Attainment 8 score

Attainment 8 scores for pupils are calculated by

adding up the points achieved in their eight

In delivering the School Effectiveness Strategy, West Sussex County Council will improve attainment and progress for West Sussex primary phase pupils.





Data Source National Statistics Published 17 October 2019